

Combi oven

Convotherm maxx pro

easyDial



Project
ltem
Quantity
FCSI section
Approval
Date

10.20

Gas .

11 slide rails

- Boiler
- **Right-hinged door**

Key Features

- Advanced Closed System+ (ACS+) cooking methods: Steam, combi-steam, hot air
- Advanced Closed System+ (ACS+) with extra functions:
 - Crisp&Tasty 5 moisture-removal settings
 - BakePro 5 levels of traditional baking
 - HumidityPro 5 humidity settings
 - Controllable fan 5 speed settings
- easyDial: all functions are set in one operating level
- Cleaning Management ConvoClean: Fully automatic cleaning system, optional single-dose dispensing
- HygieniCare
- TriColor indicator ring indicates the current operating status
- Steam generated by high-performance boiler outside the cooking chamber
- LED illumination for cooking chamber
- Triple-glazed right-hinged unit door

Standard features

- Cooking methods:
 - Steam (86-266°F) with guaranteed steam saturation
 - Combi-steam (86-482°F) with automatic humidity adjustment 0
 - Hot air (86-482°F) with optimized heat transfer
- easyDial user interface controls:
 - Convotherm-Dial (C-Dial) central control unit
 - Digital display 0
- Climate Management
- Advanced Closed System+ (ACS+), HumidityPro, Crisp&Tasty Quality Management
- 0
 - Airflow Management, BakePro, multi-point core temperature probe
- Production Management
 - 0 99 cooking profiles each containing up to 9 steps
 - HACCP data storage
 - USB port
 - Rethermalization function products are rethermalized at the highest level of quality
 - Preheat and cool down function

- Standard features
- Cleaning Management ConvoClean: Fully automatic cleaning system, optional single-dose dispensing
- HygieniCare:
- Hygienic handles
- Design:
 - Triple-glazed right-hinged unit door with safety lock, sure-shut function, venting position, and LEDs for illuminating the cooking chamber
 - Steam generated by boiler
 - Adjustable feet with adjustment range between 4 inches and 5 inches
 - Multi-point core temperature probe
 - Integrated recoil hand shower







Options

Accessories

C4eD 10.20 GB-N

Convotherm maxx pro easyDial



- 10.20
 - 11 slide rails
- Gas
 - Boiler Right-hinged door

Key Features

- Advanced Closed System+ (ACS+) cooking methods: Steam, combi-steam, hot air
- Advanced Closed System+ (ACS+) with extra functions:
 - Crisp&Tasty 5 moisture-removal settings
 - BakePro 5 levels of traditional baking
 - HumidityPro 5 humidity settings
 - Controllable fan 5 speed settings
- easyDial: all functions are set in one operating level
- Cleaning Management ConvoClean: Fully automatic cleaning system, optional single-dose dispensing
- HygieniCare
- TriColor indicator ring indicates the current operating status
- Steam generated by high-performance boiler outside the cooking chamber
- LED illumination for cooking chamber
- Triple-glazed right-hinged unit door

Options

- Triple-glazed disappearing door more space and added safety (see page 3)
- Corrections package
- Ethernet port (LAN)
- Available in various voltages
- Sous-vide probe, external connection
- Core temperature probe, external connection (internal core probe standard)

Accessories

- ConvoLink HACCP and cooking-profile management PC software
- Signal Tower
- Racks
- Banquet system (optionally as a package or individually): Plate rack, mobile shelf rack, transport trolley, thermal cover
- Stacking stands
- Equipment stands in various sizes and designs

Accessories and services by partners

- Cleaning chemicals for the fully automatic ConvoClean+ cleaning system (multiple-dose and single-dose dispensing)
- Water filtration and reverse osmosis systems and replacement filters
- Installation services available details in AutoQuotes availability may vary by region
- Cooking, baking, and roasting cookware



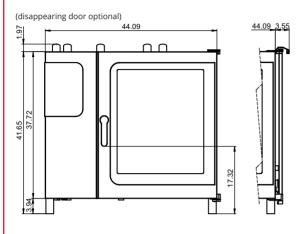
Dimensions

Weights

Views

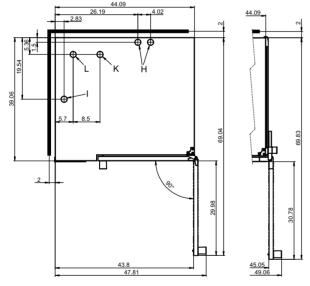
Connection points, bottom of unit

Front view



View from above with wall clearances

(disappearing door optional)

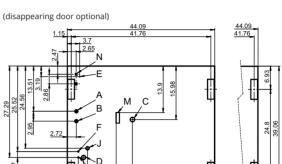


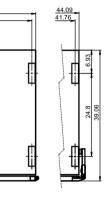
Installation requirements

Max. absolute appliance inclination during operation*	max. 2° (3.5%)
Clearance from heat sources	min. 20 "
Recommended clearance for servicing on the left side of the unit	min. 20 "

* Adjustable appliance feet as standard.

The combi oven must be easily accessible on three sides in order to ensure accessibility for cleaning. Alternatively, use a 6" foot, available upon request.





- А Water connection (for boiler)
- Water connection (for cleaning, recoil hand shower) В
- С Drain connection (2" I. D.)
- D Electrical connection

3.31 .89

- Е Equipotential bonding
- F Rinse-aid connection
- G Cleaning-agent connection
- Н Air vent (2" I. D.)
- Dry air intake (2" I. D.) Т
- Gas connection
- Convection burner exhaust outlet (2.37" I.D.) Κ
- L Boiler burner exhaust outlet (2.36" I.D.)
- Safety overflow 3.2" x 1" М Ethernet connection RI45

Dimensions and weights

Dimensions including packaging	
Width x height x depth	53.7" x 52.0" x 45.7"
Weight	
Net weight without options* / accessories	448 lbs
Packaging weight	84 lbs
Safety clearances**	
Rear	2 "
Right (right-hinged door)	2 "
Right (disappearing door pushed back)	5 "
Left (see installation requirements)	2 "
Тор***	39"

* Max. weight of options: 33 lbs.

** Required for the unit to work properly.

*** Depends on the type of exhaust system and the ceiling's characteristics.



Capacity

Electrical specifications

Gas

Loading capacity

Max. number of food containers		
[Unit has 11 slide rails; rail spacing 2.	68" max.]	
Steam table pans (12"x20"x1")	22	
Steam table pans (12"x20"x2.5")	20	
Wire shelves, full size (20"x26")	11	
Sheet pans, full size (18"x26")*	10	
Sheet pans, half size (13"x18")*	20	
Frying baskets, half size (12"x20")	22	
Plates (optional plate rack)	48	
Max. loading weight		
Per combi oven	220 lbs	
Per shelf level	33 lbs	
* Wixe shell as required		

* Wire shelves required.

C4eD 10.20 GB-N

Electrical supply

120V 1PH 60Hz *	
Rated power consumption	0.6 kW
Rated current	7.5 A
Power supply wire gauge	14 AWG
Conductor insulation rating	194°F / 90 °C

* Prepared for connection to an energy optimizing system.

Electrical supply must be connected to dedicated permanent supply line. Any Ground fault or residual current protection must be rated at least 20mA. Do not connect to residential GFI receptacles as they will cause nuisance trips of the device.

Gas specifications

Natural gas, propane
3/4" NPT
7 (5.5 to 14)" WC
11 (11 to 14)" WC
For Natural gas, propane
109200 BTU/h
102000 BTU/h

NOTICE: Only one burner comes on at a time.



Water

Emissions

Water connection

Water supply	
Water supply	Two hoses 1/2" inner diameter with one side 3/4" GHT-F to 3/4" BST The unit is designed for a permanent hookup to the water supply that uses a connecting hose with a minimum diameter of 1/2".
Flow pressure	22 - 87 psi / 1.5 - 6 bar
Drain	
Drain version	Naturally ventilated pipe to open pan or drain/channel
Туре	2" inside diameter (comes elbow- shaped as standard)
Slope for drainpipe	min. 3.5% (2°)

-				
۲I	m	issi	$\left \right\rangle$	n٩

Heat loss	
Latent	4400 BTU/h
Sensible	5800 BTU/h
Drain temperature	max. 140°F / 60°C
Decibel rating	max. 70 dBA

Water quality

Water connection A* for boiler, Water connection B* for cleaning, recoil hand shower		
General requirements	Drinking water, typically untreated water	
TDS	70 - 360 ppm	
Hardness**	70 - 360 ppm (4 - 21 gpg)	
pH value	6.5 - 8.5	
Cl ⁻ (chloride)	max. 60 ppm	
Cl ₂ (free chlorine)	max. 0.2 ppm	
SO ₄ ²⁻ (sulfate)	max. 150 ppm	
Fe (iron)	max. 0.1 ppm	
SiO ₂ (silica)	max. 13 ppm	
NH ₂ Cl (monochloramine)	max. 0.2 ppm	
Temperature	max. 104°F / max. 40°C	

* Please refer to the connection points diagram, p. 2.

** Even if the limits are adhered to, deposits of minerals that do not cause hardness may occur in certain cases. Any measures used to prevent this must be clarified with Technical Support.

NOTICE: The owner/operator/purchaser must ensure that the water quality requirements are met. Otherwise the unit warranty is void.

Water consumption

Water connections A, B	
Average consumption for cooking**	2.3 gph
Required flow rate	4.0 gpm

** Incl. water required for cooling the wastewater.

NOTICE: See connection positions diagram, p. 2.



ACCESSORIES

(For more detailed information, please refer to the Accessories brochure.)

Stacking kit

Combination allowed	6.20 on 10.20	
If combining two gas units		
Select the "stacking kit for Convothe	erm 4 gas units"	
If combining one electrical unit and	one gas unit in a stacking kit	
Select the "stacking kit for Convotherm 4 electrical units" if:		
Bottom combi oven	EB/ES	
Top combi oven	GB/GS	
Select the "stacking kit for Convotherm 4 gas units" if:		
Bottom combi oven	GB/GS	
Top combi oven	EB/ES	

Equipment stand

Standard support surface height 26.38"

