

Combi oven

Project_ Item . Quantity FCSI section Approval _ Date _

Convotherm maxx pro easyDial

10.20

11 slide rails

- Gas
- Injection/Spritzer
- Right-hinged door





Key Features

- Advanced Closed System+ (ACS+) cooking methods: Steam, combi-steam, hot air
- Advanced Closed System+ (ACS+) with extra functions:
 - Crisp&Tasty 5 moisture-removal settings
 - BakePro 5 levels of traditional baking
 - HumidityPro 5 humidity settings
 - Controllable fan 5 speed settings
- easyDial: all functions are set in one operating level
- Cleaning Management ConvoClean: Fully automatic cleaning system, optional single-dose dispensing
- HygieniCare
- TriColor indicator ring indicates the current operating status
- Steam generated by injecting water into the cooking chamber
- LED illumination for cooking chamber
- Triple-glazed right-hinged unit door

Standard features

- Cooking methods:
 - O Steam (86-266°F) with guaranteed steam saturation
 - Combi-steam (86-482°F) with automatic humidity adjustment
 - O Hot air (86-482°F) with optimized heat transfer
- easyDial user interface controls:
 - O Convotherm-Dial (C-Dial) central control unit
 - Digital display
- Climate Management
 - Advanced Closed System+ (ACS+), HumidityPro, Crisp&Tasty
- **Quality Management**
 - Airflow Management, BakePro, multi-point core temperature probe
- **Production Management**
 - 99 cooking profiles each containing up to 9 steps
 - HACCP data storage
 - USB port
 - Rethermalization function products are rethermalized at the highest level of quality
 - Preheat and cool down function

Standard features

- Cleaning Management ConvoClean: Fully automatic cleaning system, optional single-dose dispensing
- HygieniCare:
- Hygienic handles
- Design:
 - Triple-glazed right-hinged unit door with safety lock, sure-shut function, venting position, and LEDs for illuminating the cooking chamber
 - Steam generated by injecting water into the cooking chamber
 - Adjustable feet with adjustment range between 4 inches and 5
 - Multi-point core temperature probe
 - Integrated recoil hand shower









Welbilt Inc.



Options

Accessories

Convotherm maxx pro easyDial

10.20

11 slide rails

- Gas
- Injection/Spritzer
- Right-hinged door





Key Features

- Advanced Closed System+ (ACS+) cooking methods: Steam, combi-steam, hot air
- Advanced Closed System+ (ACS+) with extra functions:
 - Crisp&Tasty 5 moisture-removal settings
 - BakePro 5 levels of traditional baking
 - O HumidityPro 5 humidity settings
 - Controllable fan 5 speed settings
- easyDial: all functions are set in one operating level
- Cleaning Management ConvoClean: Fully automatic cleaning system, optional single-dose dispensing
- HygieniCare
- TriColor indicator ring indicates the current operating status
- Steam generated by injecting water into the cooking chamber
- · LED illumination for cooking chamber
- Triple-glazed right-hinged unit door

Options

- Triple-glazed disappearing door more space and added safety (see page 3)
- Corrections package
- Ethernet port (LAN)
- Available in various voltages
- Sous-vide probe, external connection
- Core temperature probe, external connection (internal core probe standard)

Accessories

- ConvoLink HACCP and cooking-profile management PC software
- Signal Tower
- Racks
- Banquet system (optionally as a package or individually): Plate rack, mobile shelf rack, transport trolley, thermal cover
- Stacking stands
- · Equipment stands in various sizes and designs

Accessories and services by partners

- Cleaning chemicals for the fully automatic ConvoClean+ cleaning system (multiple-dose and single-dose dispensing)
- Water filtration and reverse osmosis systems and replacement filters
- Installation services available details in AutoQuotes availability may vary by region
- Cooking, baking, and roasting cookware

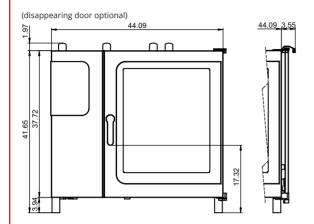


Dimensions

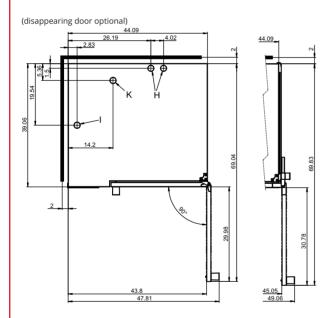
Weights

Views

Front view



View from above with wall clearances



Installation requirements

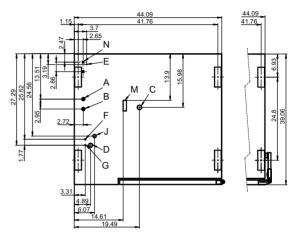
Max. absolute appliance inclination during operation*	max. 2° (3.5%)
Clearance from heat sources	min. 20 "
Recommended clearance for servicing on the left side of the unit	min. 20 "

* Adjustable appliance feet as standard.

The combi oven must be easily accessible on three sides in order to ensure accessibility for cleaning. Alternatively, use a 6" foot, available upon request.

Connection points, bottom of unit

(disappearing door optional)



- A Water connection (for water injection)
- B Water connection (for cleaning, recoil hand shower)
- C Drain connection (2" I. D.)
- D Electrical connection
- Equipotential bonding
- F Rinse-aid connection
- G Cleaning-agent connection
- H Air vent (2" I. D.)
- I Dry air intake (2" I. D.)
- J Gas connection
- K Exhaust outlet (2.37" I.D.)
- M Safety overflow 3.2" x 1"
- N Ethernet connection RJ45

Dimensions and weights

Dimensions including packaging Width x height x depth	53.7" x 52.0" x 45.7"
Weight	
Net weight without options* / accessories	414 lbs
Packaging weight	84 lbs
Safety clearances**	
Rear	2 "
Right (right-hinged door)	2 "
Right (disappearing door pushed back)	5 "
Left (see installation requirements)	2 "
Top***	39"

- * Max. weight of options: 33 lbs.
- ** Required for the unit to work properly.
- *** Depends on the type of exhaust system and the ceiling's characteristics.



Capacity

Electrical specifications

Gas

Loading capacity

Max. number of food containers	
[Unit has 11 slide rails; rail spacing 2.68" max	.]
Steam table pans (12"x20"x1")	22
Steam table pans (12"x20"x2.5")	20
Wire shelves, full size (20"x26")	11
Sheet pans, full size (18"x26")*	10
Sheet pans, half size (13"x18")*	20
Frying baskets, half size (12"x20")	22
Plates (optional plate rack)	48
Max. loading weight	
Per combi oven	220 lbs
Per shelf level	33 lbs

^{*} Wire shelves required.

Electrical supply

120V 1PH 60Hz *	
Rated power consumption	0.5 kW
Rated current	7.5 A
Power supply wire gauge	14 AWG
Conductor insulation rating	194°F / 90 °C

^{*} Prepared for connection to an energy optimizing system.

Electrical supply must be connected to dedicated permanent supply line. Any Ground fault or residual current protection must be rated at least 20mA. Do not connect to residential GFI receptacles as they will cause nuisance trips of the device.

Gas specifications

Type of gas	Natural gas, propane
Gas connection	3/4" NPT
Flow pressure	
Natural gas	7 (5.5 to 14)" WC
Propane	11 (11 to 14)" WC
Heat output	For Natural gas, propane
Convection burner	109200 BTU/h



Water

Emissions

Water connection

Water supply

Water supply

Two hoses 1/2" inner diameter with one side 3/4" GHT-F to 3/4" BST
The unit is designed for a permanent hookup to the water supply that uses a connecting hose with a minimum diameter of 1/2".

Flow pressure

22 - 87 psi / 1.5 - 6 bar

Drain

Drain

Naturally ventilated pipe to open pan or drain/channel

Type 2" inside diameter (comes elbowshaped as standard)

Slope for drainpipe min. 3.5% (2°)

Water quality

TDS

Water connection A* for water injection

General requirements Drinking water, typically treated

water

(install a water treatment system if

necessary) 70 - 125 ppm

Hardness 70 - 125 ppm (4 - 7 gpg)

Water connection B* for cleaning, recoil hand shower

General requirements Drinking water, typically untreated

water

TDS 70 - 360 ppm

Hardness 70 - 360 ppm (4 - 21 gpg)

Water connections A, B*

6.5 - 8.5 pH value Cl- (chloride) max. 60 ppm Cl₂ (free chlorine) max. 0.2 ppm SO₄²⁻ (sulfate) max. 150 ppm Fe (iron) max. 0.1 ppm SiO₂ (silica) max. 13 ppm NH₂Cl (monochloramine) max. 0.2 ppm Temperature max. 104°F / max. 40°C

NOTICE: The owner/operator/purchaser must ensure that the water quality requirements are met. Otherwise the unit warranty is void.

Water consumption

Water connection A*	
Average consumption for cooking	2.0 gph
Required flow rate	0.2 gpm
Water connections A, B	
Average consumption for cooking**	2.9 gph
Required flow rate	4.0 gpm

^{*} Values intended as guide for specifying the water treatment system.

NOTICE: See connection positions diagram, p. 2.

Emissions

Heat loss	
Latent	4400 BTU/h
Sensible	5800 BTU/h
Drain temperature	max. 140°F / 60°C
Decibel rating	max. 70 dBA

^{*} Please refer to the connection points diagram, p. 2.

^{**} Incl. water required for cooling the wastewater.





ACCESSORIES

(For more detailed information, please refer to the Accessories brochure.)

Stacking kit

Combination allowed 6.20 on 10.20

If combining two gas units

Select the "stacking kit for Convotherm 4 gas units"

If combining one electrical unit and one gas unit in a stacking kit

Select the "stacking kit for Convotherm 4 electrical units" if:

Bottom combi oven EB/ES
Top combi oven GB/GS

Select the "stacking kit for Convotherm 4 gas units" if:

Bottom combi oven GB/GS
Top combi oven EB/ES

Equipment stand

Standard support surface height 26.38"

